

Domitília Matias^{1,2*} Ana M. Matias¹ Paula Moura¹ Ana Rato^{1,3} Miguel Gaspar^{1,3} Sandra Joaquim^{1,2}

¹Department of Sea and Marine Resources, Portuguese Institute for Sea and Atmosphere (IPMA, I.P.) ²Interdisciplinary Centre of Marine Environmental Research (CIIMAR), University of Porto. ³Centre of Marine Sciences (CCMAR), University of Algarve. *E-mail:



dmatias@ipma.pt



References

Folch J.; Less M.; Stanley, G.H., 1957. A simple method for the isolation and purification of total lipids from animal tissues. The Journal of Biological Chemistry 226:497-509. **Lubet P., 1959.** Recherches sur le cycle

sexuel et l'émission des gamètes chez les Mytilidés et las Pectinidés. Revue des travaux de l'Institut des pêches maritimes 23(4) :389-545. Shakir F.K., Audilet D., Drake A.J.,

Shakir M.M., 1994. A rapid protein

determination by modification of the Procedure. Viles F.J. and Silverman L. 1949. Determination of starch and cellulose with anthrone. Journal Analytical

Chemistry 21:950-953. Walne P.R. and Mann R., 1975. Growth and biochemical composition of Ostrea edulis and Crassostrea gigas. In: Barnes H. (Ed.), Proceedings of the European Marine Biology Symposium Oban, Scotlland, pp587-

Acknowledgements









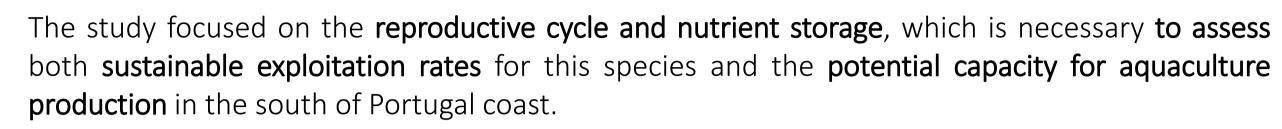


SPATIAL AND TEMPORAL VARIABILITY OF THE REPRODUCTIVE ACTIVITY OF THE MUSSEL Mytilus galloprovincialis PRODUCED IN LONGLINES IN TWO AREAS OF SOUTH OF PORTUGAL

INTRODUCTION

Mussel commercial production depends on wild populations to obtain the seed. Therefore, any new farming initiative needs deep knowledge of the reproductive cycle of native mussel populations.

The knowledge of the reproductive performance of Mytilus galloprovincialis is essential to increase the production of offshore companies since it allows the adjustment of ropes placement to maximize larval recruitment.





Lagos Olhão

METHODOLOGY

The **reproductive cycle** of *M. galloprovincialis* from two sites (**Olhão** - 37°01,007'N; 07°44,499'W and Lagos - 37°04,200'N; 8°42,800'W) along the coast of the south of Portugal, with contrasting oceanic influences, was assessed using:

Biological parameters

- > Histological analysis of gonad development (Lubet, 1959)
- Gonadal (Seed, 1976) and condition index (Walne e Mann, 1975)
- > Gross biochemical composition (Proteins (Shakir et al., 1994), total lipids (Folch et al., 1957) and glycogen (Viles and Silverman, 1949))

Environmental parameters

- > Surface sea water temperature (SST)
- > Chlorophyll a (Chl a)

RESULTS

No specific spawning period was observed, with mussels under successively and continuous gonadal recovery and spawning (Stage III B) (Figure 1).

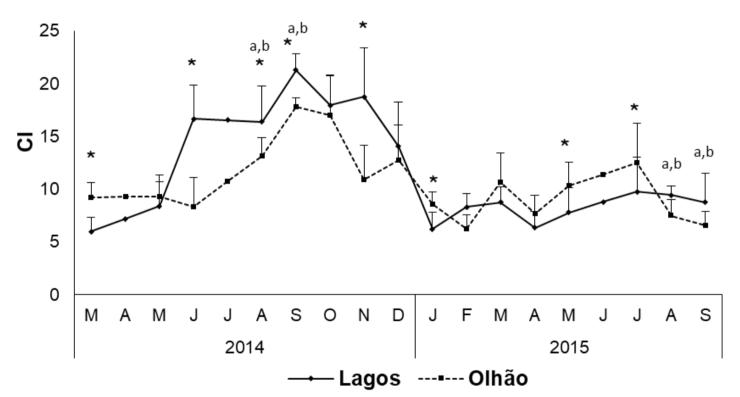


Figure 2. Monthly variation in condition index (CI) (mean±SD, n= 10) of Mytilus galloprovincialis from Olhão and Lagos during the sampling period. (*statistically significant differences, P < 0.05 found between population); a b between 2014 and 2015 in Olhão and Lagos, P < 0.001).

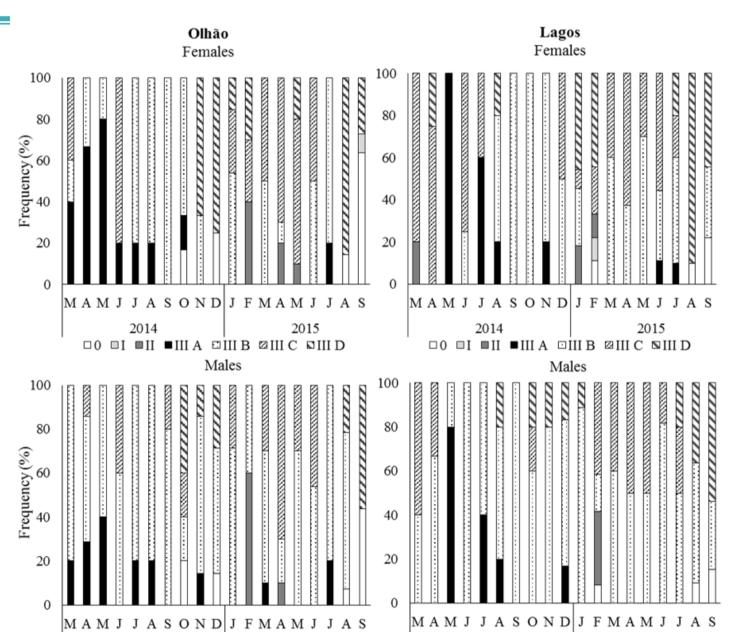


Figure 1. Monthly variation in gonadal development of Mytilus galloprovincialis from Olhão and Lagos, from March 2014 to September 2015.

The **reproductive cycle** of *M. galloprovincialis*, **exhibited a year-to-year variability** in both sites, revealing a significantly better condition in 2014 than in 2015 (Figure 2). Although it is widely accepted that these differences can be correlated with changes in environmental conditions, our study did not correlate them with SST and Chl a.

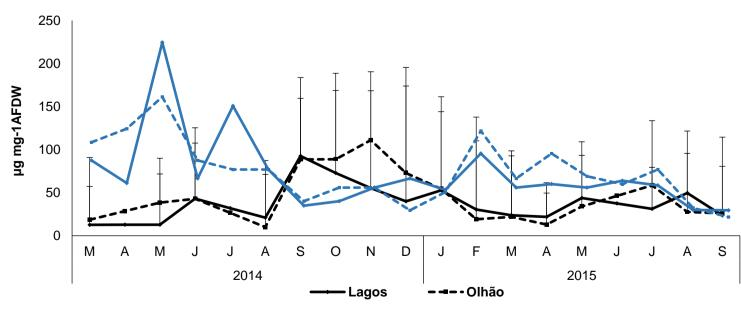


Figure 3. Monthly variation in gonadal index (blue) and glycogen (black) of Mytilus galloprovincialis from Olhão and Lagos, from March 2014 to September 2015.

Storage and nutrient cycles showed that in both sampling sites, glycogen content and gonadal index revealed opposite patterns, which allowed a rapid gonadal recovery after spawning, probably due to the constant food availability.

2015

CONCLUSIONS

- ➤ Mussels from both locations have an extensive spawning period
- > Mussels presented a conservative strategy, they rely on constant food availability, successively allowing spawning and regeneration of the gonads.
- > The current study represents an important contribution to farms' profitability since it will allow better production management practices